

# Powerful Tightening Control On A Single Platform

The mPro400GC. Innovation For Safety Critical Applications.

Cleco

Barcode

Serial - RS232

Wireless

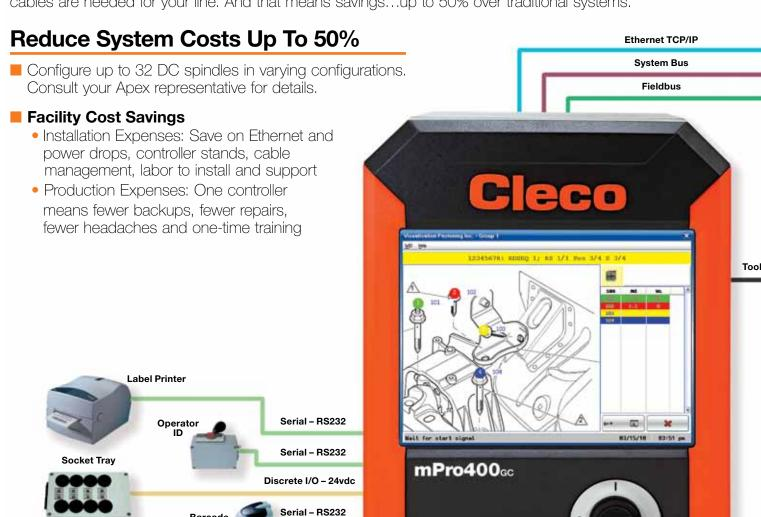
PERMI

### The Most Flexible, Cost-Effect


Introducing the Cleco mPro400GC Global Controller, the first controller for safety-critical applications that offers unsurpassed levels of flexibility, connectivity, and serviceability while providing superb torque accuracy and process control. This new controller incorporates the advanced technical features of the proven DGD mPro system with the user-friendly software of the trusted Cleco TME controller, resulting in a powerful control solution that offers impressive cost savings through unequalled flexibility.

#### Corded, Cordless, Or Fixtured ... All From One Controller

The Cleco mPro400GC Global Controller is compatible with all Cleco 18-48 Series DC electric corded tools, LiveWire cordless tools, and all DGD and EMT fixtured spindles. That means fewer controllers and cables are needed for your line. And that means savings...up to 50% over traditional systems.



## tive Systems Controller... Ever



# **Universal Connectivity**

Universal connectivity begins with global autosensing input voltage, 16 configurable inputs and outputs, plus DeviceNet, Ethernet-IP, Profibus

and Profinet fieldbus standards.
User-friendly software mapping of discrete and fieldbus selections provides ultimate error-proofing control.
Dual fieldbus ports allow redundant I/O mapping or expansion. Utilize two different fieldbus standards simultaneously for maximum flexibility.

The Cleco **mPro400GC** Global Controller comes standard with a

system bus to manage internal data flow and avoid burdening outside networks. It can be utilized for rapid "grab and go" connectivity to accessories, such as adding error-proofing from socket trays,

stack lights, or operator boxes. Configurable software menus allow quick integration into any process. With up to 32 configurable nodes on the


system bus, endless error-proofing combinations are possible.

The system bus can manage multiple secondary controllers in combination with single and multi-spindle stations. Spindle sequencing, data management, and diagnostics are just a few of the many functions performed. In addition, DGD® Fixtured Intelligent Spindles can utilize

the system bus to drive up to 30% of cost out of a traditional system through cable reduction, maximizing acquisition and facility cost savings.

### Universal Connectivity

- Auto-Sensing Voltage
- 16 Configurable I/O's
- Redundant Fieldbus
- Redundant Serial and Ethernet Ports
- Isolated System Bus



# For Ultimate Flexibility

#### **Rundown Data Storage**

The **mPro400GC** supports TorqueNet, our data collection and archiving software, as well as other industry standard software packages. Protocols are available for many of the standard products.

The Cleco **mPro400GC** Global Controller works seamlessly with current protocols and offers significant performance advantages over traditional systems. Features include:

A single software program that covers both hand-held and fixtured applications

Standard spindle sequencing and reject management

 19 advanced fastening control sequences standard at no additional cost

 Remote programming software with no licensing restrictions

 Touch screen display with integrated alpha-numeric keyboard



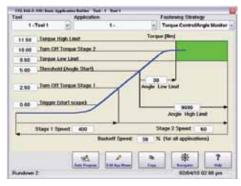
User Friendly GUI

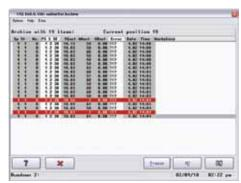


THE STATE OF THE PROPERTY OF THE STATE OF THE PROPERTY OF THE STATE OF THE PROPERTY OF THE STATE OF THE STATE

Oscilloscope Process Management

Quick-Start Auto Program Option





In-Depth Data Management

Easy-To-Read Run Screen





Digital Image Bolt Sequencing

## **Superior Serviceability For**



### **Installation Flexibility**

At only 10"w X 15"h X 15"d (254mm X 381mm X 381mm) and weighing just 30 lbs. (13.6 kg.), the Cleco **mPro400GC** is smaller and lighter than most traditional controllers. It can be lifted easily by a single person and will mount just about anywhere.



Cleco

### Exceptional Ease-Of-Use

#### **Quick Mount Bracket**

No more templates and measuring mounting hole patterns...installation of the **mPro400GC** is simple with a separate receiver bracket that makes locating mounting holes easy. The unit then attaches directly to the bracket so the installation is fast and foolproof.



#### Integrated Cable Management

The **mPro400GC** mounting bracket incorporates an integral cable management channel, so installations stay orderly and easily accessible. Clearly labeled connectors and top-down cable routing means a clean installation with no guesswork. Mounting was designed to be simple and effective to get you up and running fast.

### CompactFlash® Memory For Production Uptime

A standard CompactFlash card reliably stores:

- Operating system
- Drivers
- Network settings
- Application parameters
- Torque data

50 Second Boot!



Positioned on the back of the unit for added security and tamper resistance, the card is still easily accessible.

- Rapid controller swap with 50-second boot
- No licensing or proprietary hardware
- Card stores a minimum of 10,000 rundowns per tool

### **Secondary Controller Functionality**

A secondary controller is controlled from a master or primary unit. It has I/O for local error proofing and peripherals, plus a LCD for operator feedback and troubleshooting.



### **Specifications & Accessories**

### Cleco

#### **Controllers**

Model	Description	Tool Compatibility
MPRO400GC-P	Primary	Cleco 18-48 Series, LiveWire, Intelligent Spindle*
MPRO400GC-P-12	Primary 1-2	LiveWire, Intelligent Spindle*, DGD/EMT Fixtured Spindles - Size 1-2
MPRO400GC-P-34	Primary 3-4	LiveWire, Intelligent Spindle*, DGD/EMT Fixtured Spindles - Size 3-4
MPRO400GC-S	Secondary	Cleco 18-48 Series
MPRO400GC-S-12	Secondary 1-2	DGD/EMT Fixtured Spindles - Size 1-2
MPRO400GC-S-34	Secondary 3-4	DGD/EMT Fixtured Spindles - Size 3-4
MPRO400GC-M	Master	LiveWire, Intelligent Spindle*
MPRO400GC-E	Torque Control	Cleco 18-48 EXE Series Series*
MPRO400GC-I	Current Control	Cleco 18-48 CXE Series**
544185PT***	Isolation Transformer	Cleco 17-47-67 Series, 18-48 Series Matrix Tools

<sup>\*</sup> Requires quote to accommodate hardware configurations.

Note: 17/47/67 and Matrix versions of the 18/48 series tools require Isolation Transformer 544185PT for use with Primary/Secondary controllers.

# Master/Primary Unit Secondary Unit



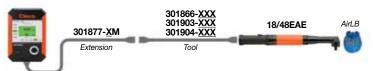
#### **Cables**

Tool	Extension	Description	Connectors
301866- <u>X</u> M	301877- <u>X</u> M	Straight, Std. Durability	AirLB - AirLB
301903- <u>XXX</u>		Angle Swivel, Std. Durability	AirLB - AirLB
301904- <u>XXX</u>		Straight Swivel, Std. Durability	AirLB - AirLB
542778- <u>X</u> M**	542779-XM**	Straight, Std. Durability	Matrix - Matrix

(X = 1, 2, 3, 6, 8, 10, 15) Meters

(XXX = 010, 020, 030, 040, 050, 060, 080, 100, 120, 130, 140, 150, 180, 220) Decimeters Maximum tool to controller cable length 20M.

\*\*Required for use with Isolation Transformer.



#### **Accessory Cables**

Part No.	Accessory Cable Description
543446-7	Ethernet Cable Crossover - 2M
543445-7	Ethernet Cable Patch - 2M
544196-005	System Bus Cable - 0.5M
544196-020	System Bus Cable - 2M
544196-050	System Bus Cable - 5M
544196-200	System Bus Cable - 20M
544196-500	System Bus Cable - 50M
544197	System Bus Terminator
935170	Serial Cable IrDA - 1M
543490-10	Serial Cable Null Modem - 3M

#### **Accessories**

Part No.	Accessory Description	
543995	Access Point 2.4GHz WLAN (US)	
961323	Access Point 2.4GHz WLAN (EU)	
S133437	System Bus 16 I/O Expander	
S133436	System Bus 32 I/O Expander	
S133410	System Bus 4-Position Socket Tray	
S133411	System Bus 8-Position Socket Tray	
S133406	System Bus Control Box with Buzzer	
S133405	System Bus Stack Light without Buzzer	
S133420	System Bus Stack Light with Buzzer	
544171PT	Fieldbus Devicenet	
544172PT	Fieldbus Ethernet-IP	
544173PT	Fieldbus Profibus	
544174PT	Fieldbus Profinet	
544163PT	CompactFlash Module Programmed	
544211PT	Fieldbus Modbus/TCP	



Stack Light with Buzzer



Apex Tool Group, LLC www.apextoolgroup.com



<sup>\*\* 48</sup> series tools require 230 VAC.

<sup>\*\*\*</sup>See chart below for required cables.